

Cattle on Feed



Southern Plains Regional Field Office · Post Office Box 70, Austin, Texas 78767 · 800-626-3142 · www.nass.usda.gov Cooperating with the Oklahoma Department of Agriculture, Food and Forestry and Texas Department of Agriculture

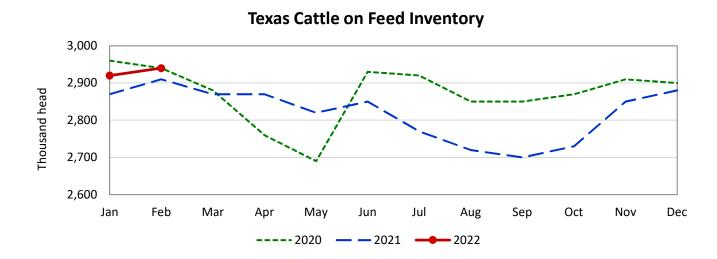
February 25, 2022

Contact: Kim DaPra or Carol Pittman

This report contains results from the February 2022 Cattle on Feed Survey collected during the first two weeks of February. Data provided by Oklahoma and Texas producers are the foundation of the estimates made for the Southern Plains region. We would like to thank all producers who responded to the survey. Results from the next monthly survey will be made available on March 25, 2022.

Cattle and calves on feed for slaughter market in Texas feedlots with capacity of 1,000 head or more totaled 2.94 million head on February 1, 2022, up 1 percent from a year ago. Producers placed 390 thousand head in commercial feedlots during January, down 4 percent from a year ago. Texas commercial feeders marketed 355 thousand head during January, up 1 percent from 2021.

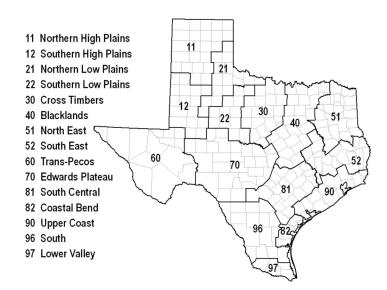
On February 1, there were 2.60 million head of cattle and calves on feed in the Northern High Plains, 89 percent of the state's total. The number on feed across the area was up 1 percent from last year and up slightly from the January 1 total. January placements in the Northern High Plains totaled 348 thousand head, down 12 percent from the December total. Marketings were down 11 percent from last month at 318 thousand head.



Texas Cattle and Calves on Feed in 1,000+ Capacity Feedlots, by District								
Cattle and Calves	District	District	District	District	District	District	Other	State
	11	12	21	70	81	96	districts	total
	1,000 head							
On feed January 1, 2022 ¹	2,585	155	48	15	34	48	35	2,920
Placed on feed during January	348	17	6	2	4	7	6	390
Fed cattle marketed during January	318	18	5	2	4	6	2	355
Other disappearance during January ²	12	1	0	0	0	1	1	15
On feed February 1, 2022 ¹	2,603	153	49	15	34	48	38	2,940

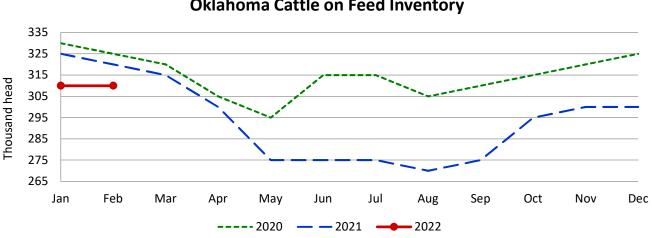
¹ Cattle and calves on feed are animals for slaughter market being fed a ration of grain or other concentrates and are expected to produce a carcass that will grade select or better.

² Included death losses, movement from feedlots to pasture and shipments to other feedlots for further feeding.



JSDA is an equal opportunity provider and employer. To file a complaint of discrimination, write to USDA, Assistant Secretary for Civil Rights, Office of the Assistant Secretary for Civil Rights, 1400 Independence Avenue, S.W., Stop 9410, Washington, DC 20250-9410, or call toll-free at (866) 632-9992 (English) or (800) 877-8339 (TDD)or (866) 377-8642 (English Federal-relay) or (800) 845-6136 (Spanish Federal-relay).

Cattle and calves on feed for slaughter market in Oklahoma feedlots with capacity of 1,000 head or more totaled 310 thousand head on February 1, 2022, down 3 percent from a year ago. Producers placed 39 thousand head in commercial feedlots during January, down 5 percent from a year ago. Oklahoma commercial feeders marketed 37 thousand head during January, down 18 percent from 2021. Other disappearance during January totaled 2 thousand head, up 1,000 head from a year ago.



Oklahoma Cattle on Feed Inventory



	Cattle and Calves									
State	On feed		Placed on feed		Marketed		Other Disappearance		On feed	
January 1		during January		during January		during January		February 1		
	2021	2022	2021	2022	2021	2022	2021	2022	2021	2022
	1,000 head	1,000 head	1,000 head	1,000 head	1,000 head	1,000 head	1,000 head	1,000 head	1,000 head	1,000 head
Arizona	262	272	28	31	23	23	1	1	266	279
California	555	555	66	52	56	41	5	6	560	560
Colorado	1,110	1,130	195	200	180	185	5	5	1,120	1,140
Idaho	285	310	38	37	32	40	1	2	290	305
lowa	610	600	110	110	98	98	2	2	620	610
Kansas	2,500	2,490	480	480	450	420	10	10	2,520	2,540
Minnesota	115	100	15	12	14	11	1	1	115	100
Nebraska	2,550	2,600	535	535	465	460	10	15	2,610	2,660
Oklahoma	325	310	41	39	45	37	1	2	320	310
South Dakota	245	230	40	37	38	30	2	2	245	235
Texas	2,870	2,920	405	390	350	355	15	15	2,910	2,940
Washington	235	210	25	31	29	30	1	1	230	210
Other States	305	310	46	45	49	43	2	2	300	310
United States	11,967	12,037	2,024	1,999	1,829	1,773	56	64	12,106	12,199

Cattle on Feed: Number Placed on Feed by Weight Group, 1,000+ Capacity Feedlots¹

State	During January 2021									
State	Under 600 lbs	600-699 lbs	700-799 lbs	800-899 lbs	900+ lbs ²	Total				
	1,000 head	1,000 head	1,000 head	1,000 head	1,000 head	1,000 head				
Colorado	35	45	55	40	20	195				
Kansas	50	100	175	110	45	480				
Nebraska	40	115	165	150	65	535				
Texas	155	95	85	55	15	405				
Other States	130	85	95	69	30	409				
United States	410	440	575	424	175	2,024				
State	During January 2022									
	Under 600 lbs	600-699 lbs	700-799 lbs	800-899 lbs	900+ lbs ²	Total				
	1,000 head	1,000 head	1,000 head	1,000 head	1,000 head	1,000 head				
Colorado	40	45	55	40	20	200				
Kansas	55	105	165	110	45	480				
Nebraska	45	120	160	145	65	535				
Texas	155	90	80	50	15	390				
Other States	125	85	85	69	30	394				
United States	420	445	545	414	175	1,999				

¹ Oklahoma is included in Other States.

² For the U.S., the 900+ category represents the sum of 900-999 pound and 1,000+ pound weight groups.