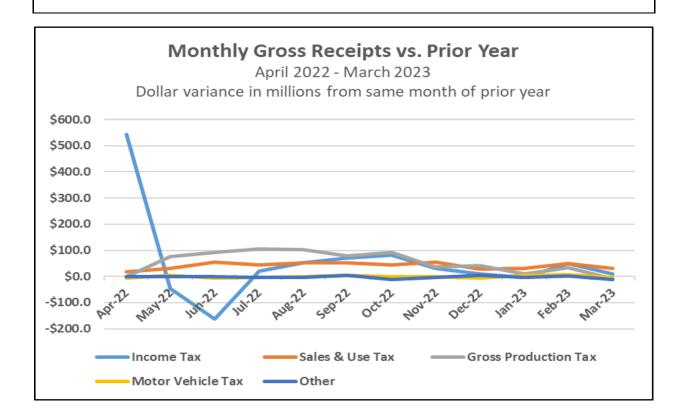
Gross Receipts to the Treasury

PRELIMINARY	MONTHLY COMPARISON			
			Variance From Prior Yea	
(In \$ millions)	March-22	March-23	\$	%
Total Income Tax	490.1	500.2	10.2	2.1%
Individual	420.1	431.5	11.4	2.7%
Corporate	70.0	68.7	(1.3)	-1.8%
Sales & Use Tax (1)	526.2	556.0	29.8	5.7%
Sales Tax	450.5	470.1	19.6	4.3%
Use Tax	75.6	85.8	10.2	13.5%
Gross Production	165.3	156.6	(8.7)	-5.2%
Motor Vehicle	82.5	79.2	(3.3)	-4.1%
Other Sources (2)	119.1	107.7	(11.4)	-9.5%
TOTAL REVENUE	1,383.1	1,399.7	16.6	1.2%

(1) Includes Collections for Counties and Municipalities

(2) Gross Collections from OTC

Details may not sum due to rounding.



Gross Receipts to the Treasury

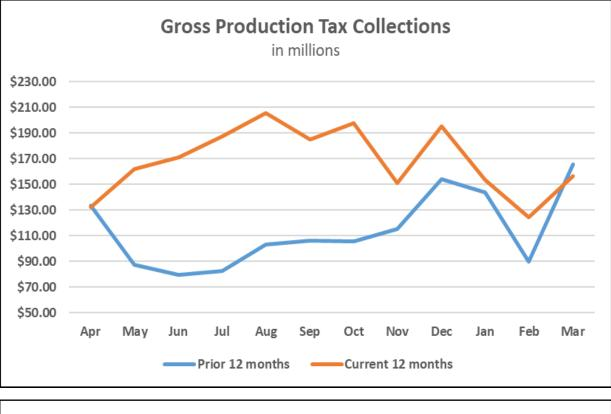
PRELIMINARY	12 Month Period Ending April 22 - March 23			
	Prior Year	Current Year	Variance From	n Prior Year
(In \$ millions)	Apr 21-Mar 22	Apr 22-Mar 23	\$	%
Total Income Tax	5,444.5	6,099.6	655.1	12.0%
Individual	4,523.6	5,090.3	566.7	12.5%
Corporate	920.9	1,009.3	88.4	9.6%
Sales and Use Tax (1)	6,492.2	6,983.9	491.8	7.6%
Sales Tax	5,525.0	5,905.9	380.9	6.9%
Use Tax	967.2	1,078.0	110.9	11.5%
Gross Production	1,365.2	2,020.6	655.4	48.0%
Motor Vehicle	884.5	880.0	(4.5)	-0.5%
Other Sources (2)	1,682.1	1,654.4	(27.7)	-1.6%
TOTAL REVENUE	15,868.4	17,638.6	1,770.12	11.2%

(2) Gross Collections from OTC

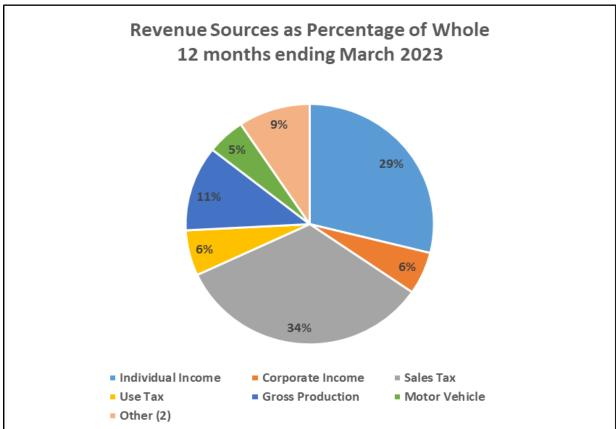
Details may not sum due to rounding.



Office of the State Treasurer



Gross Receipts to the Treasury



(1) Includes Collections for Counties and Municipalities (2) Gross Collections from OTC Office of the State Treasurer